



### WE DELIVER PURE QUALITY JUST LIKE YOU



### **LET'S ENSURE SAFE AND CLEAN WATER FOR EVERYONE**

Reliability and purity are crucial when it comes to water supply. AVK products are renowned for superior quality thanks to our market leading expertise when it comes to rubber compounds. Due to own vulcanisation and coating facilities and worldwide approvals for drinking water we can ensure maximum safety and durability.

AVK has been in the valve business for about 50 years. Today, we are offering solutions for numerous applications, not least valves, hydrants and accessories for water supply. Our wide range includes gate valves, butterfly valves, control valves, check valves, needle valves, air valves, service connection valves and hydrants as well as flange adaptors, couplings, fittings, tapping saddles, repair clamps, surface boxes and valve accessories.

Our quality assurance system is certified according to ISO 9001. Moreover, we are certified to ISO 14001, the international standard for environmental management, and to OHSAS 18001, the international Occupational Health and Safety Standard.

More than 4300+ people in the AVK Group are doing their utmost to ensure that AVK remains one of the world's leading valve manufacturers for water, wastewater, gas, and fire protection applications..



## AVK MALAYSIA COMPANY PROFILE

AVK is a global market leader within valves and hydrants. AVK valves are part of vital infrastructure systems that include potable water distribution, wastewater treatment, distribution of natural gas to be used for heating and electricity and sprinkle systems used for fire protection. AVK hydrants are used for outdoor fire protection systems in industrial areas and around large buildings and by firefighters to extinguish fires in our communities.

We aim at developing products which will make a difference now and in future, for instance products that will help solve the crucial problem of water loss, and not least products which offer the most cost-efficient solution for our customers in the long run.





AVK Malaysia Factory 2, Klang, Selangor



AVK Malaysia Factory, Kuching, Sarawak

AVK Malaysia Factory 1, Klang, Selangor

Founded in the year 2003, AVK Valves Manufacturing Malaysia Sdn. Bhd. is part of the AVK Group, a privately owned Danish company employing 4,300+ people worldwide.

AVK Malaysia offers an extensive range of valves, hydrants and accessories for water supply, wastewater treatment, fire protection and gas supply to the markets in our geographical region covering Malaysia, Brunei, Laos, Cambodia, Myanmar, Thailand, Sri Lanka & Maldives.

AVK Malaysia has two factory facilities manufacturing valves, and repair clamps. AVK Malaysia uses rubber compounds from AVK's own rubber factory AVK GUMMI A/S, as it is crucial that rubber components in AVK products are of the highest quality to ensure a safe, water-tight seal and trouble-free operation. Additionally, AVK Malaysia offers a very wide selection of high-quality valves, hydrants and accessories from the 40+ other AVK factories across the world.

AVK Malaysia are certified according to ISO 9001:2015 for quality management system.

AVK Valves Manufacturing Malaysia Sdn. Bhd. employs approx. 50 people at 2 manufacturing facilities located at Klang, Selangor.

AVK Malaysia opened up a third facility in Kuching, Sarawak in 2019.

# **EXPECT US TO EXCEED** MARKET STANDARDS

### Third party certification

Authorities such as DVGW (Germany), KIWA (Netherlands), UL & FM (the US) and SPAN (Malaysia) offer certification of finished valves, and these are also recognised and accepted by other countries that do not have their own certification schemes.

By obtaining and maintaining the most widely accepted certification, we show our customers that AVK valves always meet the highest quality and safety standards.



### **Halal Valves**

Certain chemicals used in the production of synthetic rubber and grease can be derived from animal fats.

Since media - especially clean drinking water supplied in the distribution network - comes directly in contact with rubber compounds / elements used in valves, hydrants, and associated accessories, it is important to ensure these components / elements are Halal certified with respect to Malaysia whose official religion is Islam. Halal Certificate assures that the products are thoroughly checked in accordance to the Islamic Shariah Laws by the concerned board. Such importance is also seen in the requirements stated in product registration guidelines of National Water Service Commission (SPAN).

AVK has all its rubber components and grease HALAL certified by authorised body recognized by JAKIM.

### AVK Rubber Compound – HALAL Certification

For more than 30 years AVK GUMMI has manufactured components for use in drinking water supplies. Our experience in this field derives from many years of close co-operation with leading manufacturers of fittings, valves and pumps.

The R&D department of AVK GUMMI uses this knowledge to develop rubber compounds with continuously improved properties.



**HALAL Certificate for Grease** 



**HALAL Certificate for Rubber** 

# AVK GATE VALVES RENOWNED FOR SUPERIOR QUALITY



The wedge is the heart of a gate valve and the quality of the wedge rubber is crucial for the valve function and durability. AVK wedges are fully vulcanised with AVK's rubber compound offering outstanding characteristics.

The double bonding vulcanisation process ensures maximum adhesion of the rubber and prevents creeping corrosion.

#### Fixed wedge nut prevents corrosion

AVK's wedge nut design with a fixed, integral wedge nut outperforms the traditional loose wedge nut design as it prevents vibration and thus also corrosion and malfunction. It is made of low-lead brass according to the stringent EU standards.

#### Wedge shoes for smooth operation

The fixed wedge nut and the vulcanised wedge shoes secure a smooth operation of the valve and low operating torques. The wedge shoes protect the rubber against wear which otherwise would arise from friction during operation.

#### State-of-the-art rubber technology

AVK GUMMI A/S develops and manufactures the rubber compound for wedges and gaskets using highly advanced technologies.

Data is collected throughout the entire manufacturing process which secures traceability of every single ingredient, compound and final component. AVK performs a number of tests to ensure that the compression set values, the adhesion and the tensile strength of the rubber meet the predefined requirements.





Safe operation The large stem hole prevents stagnant water and accumulation of impurities. The large rubber volume in the sealing area combined with the excellent compression set provide optimum sealing.



### Efficient bonding is the key to durability

The wedge core is immersed in two different baths to provide ultimate bonding between core and rubber. Even if a sharp object penetrates the rubber during closing of the valve, the bonding is so strong that there is no risk of creeping corrosion. As a result, we offer the best possible corrosion protection of the wedge.

#### No contamination of drinking water

The EPDM rubber recipes are composed with focus on minimising the formation of biofilm. The rubber will therefore not provide breeding ground for bacteria.

### **High resistance**

The drinking water approved EPDM compounds are resistant to ozone and water treatment chemicals, and are of course taste, smell and colour neutral.

### Excellent ability to regain original shape

AVK GUMMI A/S has a profound knowledge of a rubber's compression set, meaning its ability to regain original shape.

Even after many years of service where the wedge rubber has been compressed numerous times, the rubber will regain its original shape and ensure a tight sealing. Impurities will not affect the tightness of the valve, as the impurities will be absorbed in the rubber when the valve is in closed position and will be flushed away when the valve is reopened.



In closed position impurities are absorbed in the rubber



# AVK GATE VALVES OFFER UNIQUE FEATURES





Gate valves DN450-600 In DN450-600 the valves are designed with two roller bearings and a thrust collar of stainless steel to ensure low operating torques.



Gate valves DN800-1000 Thrust washers and nylon bearings are used due to the higher axial forces.

#### Wedge stop and rolled threads

The wedge stop provides a firm stop against the wedge nut when opening the valve. This prevents the wedge from compressing the stem seals and from damaging the coating inside the bonnet. Therefore, the wedge stop gives prolonged durability of the valve.

The stem threads are rolled in a cold pressing process which maintains the steel structure and therefore increases the strength of the stem. This method also ensures a smooth thread surface that gives low operating torques.

#### Triple safety stem sealing

An NBR wiper ring protects against impurities from the outside. Tightness and low friction are provided by four NBR O-rings in a polyamide bearing, or optionally a replaceable brass stem nut, preventing galvanic corrosion. An EPDM manchette is the main seal to the flow.

The full circle thrust collar of high strength deszincification resistant brass provides fixation of the stem and low free running torques.

The stem is mounted from below, and the thrust collar expands inside the bonnet and fixes the stem, preventing it from being blown out.

#### **Two strong coatings**

The standard corrosion protection is an internal and external fusion bonded epoxy coating in compliance with DIN 3476 part 1 and EN 14901, GSK approved. Furthermore, we offer gate valves with a highly wear-resistant internal enamel lining offering excellent protec-tion against creeping corrosion.

We control each batch of epoxy coated components to ensure a layer thickness of minimum  $250 \mu$ , a pore-free surface, high impact resistance and adequate curing. In addition to our own tests, the independent GSK authorities control the adhesion and cathodic disbonding of the epoxy coating according to their guidelines.



### Tight assembly of valve body and bonnet

An EPDM bonnet gasket is fixed in a recess in the bonnet to prevent blow-out. The stainless steel bonnet bolts are encircled by the bonnet gasket, embedded in the casting to ensure that no threads are exposed to the surroundings, and finally sealed with hot melt to prevent corrosion.

### **Strong PE end connection**

The DVGW approved class 1 connection is stronger than the PE pipe itself, and the full and straight bore ensures minimum pressure loss and makes underpressure drilling possible.

A piece of standard PE pipe is pressed directly onto the grooved valve end. The grooves combined with a sleeve around the valve/pipe connection ensure that the PE pipe material is firmly secured and that the connection remains tight and tensile during the entire service life of the pipeline. The connection is sealed with a shrink hose to provide corrosion protection.

### Pressure test

Every single valve is pressure tested according to EN 1074-1 and 2 /EN 12266 before leaving the factory.






- Fixed, integral wedge nut prevents corrosion caused by vibration
- Wedge and body guide rails ensure stable operation
- AVK's wedge rubber has an excellent ability to regain its shape
- AVK's wedge rubber features an excellent bonding, minimum formation of biofilm and a high resistance to water treatment chemicals
- Wedge shoes protect the rubber against wear
- Large stem hole in the wedge prevents stagnant water
- Rolled threads increase the stem's strength
- · Anti-blowout stem design
- · Wedge stop protects seals and coating
- · Triple safety stem sealing
- Thrust collar provides fixation of the stem and low free running torques
- Bonnet gasket is fixed in recess and encircles bonnet bolts to prevent blow-out
- Countersunk bonnet bolts sealed with hot melt to protect against corrosion
- Full bore ensures low head loss and enables use of pipe cleaning devices
- Low operating torques ensure easy operation
- Fusion bonded epoxy coating in compliance with DIN 3476 part 1 and EN 14901, GSK approved, optionally internal enamel

# AVK GATE VALVES METAL SEATED

AVK metal seated gate valves are designed with built-in safety and quality in every detail. The metal valve seat is resistant to high temperatures in the medium and will not deform during long periods of compression. This ensures stable and reliable operation over the long life span of the valve.



### Features

- High strength alu-bronze valve seat
- Metal faces machined to a high finish for optimum contact and minimum leakage
- Stem in stainless steel
- DN350-600 four separate and independent O-ring stem seals
- DN≥700 stuffing box with ample depth gives long life to the PTFE packing
- Round body-bonnet O-cord gasket fixed in a recess to avoid blow-out
- Full bore
- · Lifting eyes for easy handling

- All rubber and coating in contact with the water are drinking water approved
- Guides on the wedge helps provide steady operation
- DN350-600 protected fasteners in galvanized 8.8
- steel, exposed fasteners in A4 stainless steel
  DN≥700 fasteners in galvanized 8.8 steel
- DN350-1000 protected by 250µm blue fusion bonded
- epoxy coating
  DN≥1100 protected by 250µm blue 2-pack epoxy coating
- Prepared for by-pass



The metal seated gate valve is available in sizes up to DN2200. The valves are designed in accordance with the main international standards, e.g. EN, BS, DIN, AS, AWWA, WIMES etc.

The valves are usually constructed in ductile iron with bronze seats and a stainless steel stem. They are protected externally and internally with appropriate coatings.

Each and every valve is thoroughly tested before it leaves our production facilities. Shell (body) and seat tests naturally comply with national and international standards.

AVK offers PN10 and PN16 rated valves as standard – and up to PN50 in certain dimensions/applications. For AWWA we can supply 150 PSI, 250 PSI and up to 300 PSI nominal working pressure.

A gate valve (also applicable for resilient seated executions) has much lower head loss than a butterfly valve and therefore consumes less energy during system operation.

The annual energy savings that result from using this design gate valve over a butterfly valve are therefore considerable. The full open headloss coefficient for large gate valves is in order of 0.05 against 0.18 for butterfly valves. The energy saving is proportional to this.

The gate valves are also suitable for pipe pigging and for higher velocities in full open position compared to most other isolating valves. This valve design is also suitable for other segments/applications.



# AVK DOUBLE ECCENTRIC BUTTERFLY VALVES THE SAFE CHOICE



AVK offers double eccentric butterfly valves in DN200-2800 designed with durability in focus. The tilted and firmly secured disc, the optimised seal design and the corrosion protected shaft end zones are features that exceed the market standards.

#### Longer service life due to tilted disc

The tension on the disc is released after a few degrees of opening which minimises wear of the disc seal. Furthermore, the design minimises the compression of the sealing which ensures low operating torques.

#### Safe disc and shaft connection

The disc and shaft are connected by means of a key and a keyway. The key is secured with two set screws to prevent fluttering caused by flow velocity and necessary play in the key and keyway connection. In the large dimensions the disc is secured with two stainless steel drive dowels, with key and keyway as back-up.

#### Two seat designs

The integral seat design has a machined and epoxy coated ductile iron seat integrated in the body. The stainless steel seat design has a replaceable seat ring of stainless steel sealed with an O-ring to avoid leakages under the seat ring.

### Disc seal optimised for high performance

The disc seal is shaped to secure fixation in correct position providing a very reliable function. The excellent rubber quality makes it possible to reduce the amount of rubber which ensures low closing torques. The EPDM sealing is approved by DVGW, KIWA and WRAS.



The stainless steel retainer ring keeps the disc seal in place. It is fixed with stainless steel bolts coated with precoat 80 to prevent loosening. The threaded bolt holes in the disc are corrosion protected with 0-rings around the bolt heads.





### Shaft design features

The shaft sealing is replaceable under pressure to enable easy maintenance. Sealings of EPDM secure tightness from inside and out, and NBR sealings protect against impurities and fluids from outside.

The butterfly valves are fitted with a locking device which makes it possible to lock the disc in open/closed position if gearbox replacement becomes necessary.

The low friction PTFE bearings ensure low operating torques and the protected shaft ends secure durability since there are no uncoated ductile iron surfaces exposed to the media.

#### **Bi-directional and slim**

The valves are bi-directional even though valves from DN700 and up are marked with an arrow indicating the preferred flow direction. The weight is minimised to make handling easier, and to put less strain on the environment.

### **Product approvals**

The butterfly valves are approved by:

- SPAN
- DVGW
- KIWA
- WRAS

For larger dimensions all components are approved.

### Actuation of your choice

AVK can offer any type of actuation. Our standard options are IP67 gearboxes with handwheel for above ground installation, IP68 gearboxes for buried service, and ISO-input gearboxes for mounting of electrical actuators. Furthermore, we offer extension stems, adaptors and handwheels.

Up to DN600 the shaft ends are protected with stainless steel plates with gaskets. After mounting and successful pressure test, an extra layer of epoxy coating seals the steel plates. In larger dimensions the shaft ends are fully encapsulated in the disc and fixed to the disc with dowels.





# AVK CENTRIC BUTTERFLY VALVES FIXED OR LOOSE LINER



No turbulence or pressure drops The streamlined disc gives low flow resistance when the valve is open. Therefore, the valves will not cause any turbulence, pressure drops or valve vibration, and will reduce energy costs for the user. AVK offers the widest range of butterfly valves at the market. The fixed liner butterfly valves from AVK are among the very few of its kind and offer outstanding advantages. Furthermore, we offer a wide range of loose liner butterfly valves.

### Unique fixed liner design

An outstanding seating concept is the heart of the valve. The rubber is injection moulded directly on the valve body forming a permanent bond with an optimal rubber shore hardness. Consequently, there is no risk of deformation or dislocation of the liner and the valves are therefore suitable even under vacuum conditions.

The disc has a profiled sealing edge which requires minimal deformation of the liner to achieve a tight sealing. This gives less wear of the liner and low operating torques.

- Fixed liner with no risk of deformation or dislocation, thus suitable under vacuum conditions
- AVK rubber liner with excellent ability to regain shape after compression
- Disc with profiled sealing edge gives less wear of liner
- Low operating torques due to fixed liner, profiled disc and shaft bearings
- Streamlined disc prevents turbulence, pressure drops and valve vibration
- Available as wafer, semilug, full lug, double flanged short and double flanged long in DN40-2000 with any type of actuation



Profiled disc and unique AVK rubber ensure exceptional durability The unique AVK rubber compound has an excellent ability to regain shape after compression, and this ability combined with the profiled disc secure tightness even after thousands of operation cycles.





### Wide range with loose liner

AVK's range of loose liner butterfly valves comprises wafer, lug and U-section butterfly valves in DN25-1600 with any type of actuation and with a wide selection of disc and liner materials.

The replaceable liner of drinking water approved EPDM has a very robust construction. Its convex form and integrated lip sealings in the shaft passage ensure a tight connection with the shaft. Moreover, the special shape ensures a unique grip to the body, preventing any relative liner displacement during operation. The integrated gasket faces enable easy installation between flanges.




- Stainless steel shaft with anti-blowout design and position indication
- Square driven disc mechanism with effective power transmission
- Disc of acid-resistant stainless steel with streamlined shape for optimum flow characteristics and polished edges for minimum wear of the liner
- Replaceable EPDM liner with a unique design
- Ductile iron body with extended neck for insulation and 200my fusion bonded epoxy coating

# AVK SWING CHECK VALVE UNIQUE DESIGN





Unique design By unscrewing a few bolts the bonnet assembly including hinge and disc can be removed from the body. The hinge is tightened around the shaft with bolts to eliminate play and thus ensure durability.



AVK swing check valves are available in DN 50-1000 and feature full bore and low head loss, as well as easy access to maintenance and a great durability. The swing check valves can be installed in both horizontal and vertical positions.

- Full bore ensures low head loss when fully open
- Full bore prevents pressure loss allowing maximum utilization of pump capacity
- · Bonnet/disc design gives easy access to maintenance
- Fully rubber coated disc prevents corrosion and ensures drip-tightclosure and long life
- Light-weight disc requires a minimum of force to open and close the valve
- The disc is mounted in a nylon bushing, which allows it to move slightly both horizontally and vertically to close completely tight also in case of minor impurities in the seat
- Hinge tightened around the shaft with bolts to eliminate play and thus ensure durability
- Ductile iron epoxy coated to DIN 30677-2
- Available with or without lever and weight
- Other options available complete with limit switch



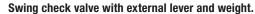


#### Resilient seated disc with Stainless Steel hinge.

The valve is ideal for installation in the horizontal position and used where there is an insignificant risk of water hammer. This design features a distinctly low head loss and is used in installations, where the dry matter percentage is max. 10%. Optimum sealing at not less than 0.5 bar pressure. The valve is suitable for underground installation.

#### Swing check valve with external lever and weight plus limit switch.

Cam operated IP66 limit switch. Mechanical roller plunger with the ability to easily set the cam at any given position. Maintenance free and vibration resistant cage clamp terminals. key and keyway as back-up.




For installations with an insignificant risk of water hammer, but where the minimising of head loss is important. The lever is also useful as an indicator of the valve disc position. The valve is suitable for horizontal and vertical installations.

### Large diameter metal seated check valve.

This valve is ideal for potable water and sewerage applications and suitable for temperatures up to 70°C.

The body, bonnet, hinge and metal seated disc are all constructed with high grade Ductile Iron to EN 1563, EN-GJS-500-7. The seat is aluminium bronze.



To achieve the optimum performance from any swing check valve, a velocity of 1.5 to 2m/s is required to fully open the valve, and to reduce turbulence a straight piece of pipe five (5) times




A guard covering the lever and weight eliminates the risk of injuries. Optionally with proximity switches for remote monitoring.

## AVK RECOIL CHECK VALVE RAPID CLOSING AND NON SLAM







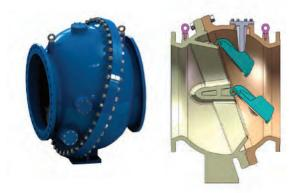
For Water and Sewage Applications

The AVK single and multi door 'Recoil' high performance non-return valve has been designed after extensive practical hydraulic laboratory testing. These in-house tests have led to the development of a superior check valve that will close the instant forward flow ceases.

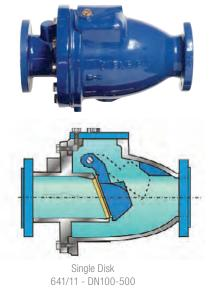
The 'Recoil' valve will close in under one second thus eliminating the opportunity for water hammer.

All of these design features ensure that the Series 641 Recoil Valve is superior to conventional swing check valve designs.

- Slope of the body face, and the door opening arc length.
- Weight of the door, and the manner in which the weight is distributed.
- Location of the hinge pin in relation to the plane of the faces.
- Large volume area around the door to reduce turbulence at the closure point.



2 Door 641/21 DN600-800



# AVK SILENT CHECK VALVE QUICK CLOSING







For Water and Building Applications

AVK silent check valves are available in DN 65-400 and are designed to prevent back flow in high temperature range pumping applications. The valve element movement is controlled via a central guide where a centrally mounted spring together with the short movement aids the quick closing that is essential in reducing shock associated with valve closure. It can also eliminate water hammer problems connected with the use of conventional swing check valves.

### Features:

- The combination of light disc, short stroke distance and fast closing spring design is effectively mitigating slamming
- Streamlined contour for low head loss
- The special seat design ensures quick and easy trim replacement
- · Fusion bonded epoxy coating on both external and internal surfaces
- Metal seat for durability and high temperature tolerance side of the silent check valve, without any additional adapters.

### Standards:

- Designed according to EN 12334
- Face to face according to MSS SP-125 short globe
- Standard flange drilling to EN 1092-2 (ISO 7005-2), PN 10/16/25


### Test/Approvals:

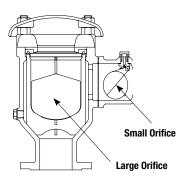
- Experimental shell design strength according to EN 12516-3
- Test according to EN 12266

### AVK AIR RELEASE VALVES SINGLE OR DOUBLE ORIFICE

# Air Release Valves designed for the purpose...

There are two basic air release valve types which are commonly referred to as single small orifice and double orifice air valves. These are illustrated in the following figures respectively.





### **AVK Double Orifice Air Valves**

In most pipeline systems, the ventilation requirements are such as to warrant the use of both small and large Orifice air valves at the same point.

Hence, it is usual to install a valve of the Double Orifice Air Release Valve type Series 851, which incorporates both of these valve functions in a single unit. The performance of such a valve is namely ventilating the pipeline during filling and emptying sequences together with the ability to release air under pressure working conditions. It also embodies the unique Glenfield designed Aerokinetic Principle which has been incorporated in this valve since 1970.

The purpose of this valve is to permit large volumes of air to exhaust during initial filling of a pipeline and also allow air to enter the pipeline in sufficient quantities during emptying. This air inflow rate must be adequate to enable pipeline dewatering or scouring to be conducted

### **AVK Single Small Orifice Air Release Valves**

The small Orifice valve is designed to open and allow the escape of air which has accumulated in the system during the pressurised working conditions.

When air has collected in the valve body, it depresses the water level until a point is reached where the buoyancy is reduced such that the opening force created by the weight of the float isgreater than the closing force generated by the system pressure operating on the unbalanced areaof the Orifice.

With the AVK Series 851 Air Release Valve illustrated, the Orifice size ranges from 3.5mm (PN6) to 1.75mm (PN25) diameter giving optimum performance on varying working pressures from 6 to 25 bar respectively.

quickly and without endangering the pipeline to high vacuum pressures. It remains in the open position during filling until buoyed on to its rubber seat (EPDM) by the arrival of the water.

In the large Orifice float design it is most important so that the float is not prematurely blown or forced shut. This was a problem experienced in the older rubber covered ball type valves. This difficulty has now been overcome by the 'Glenfield Aerokinetic' feature which will not allow the valve to blow shut while discharging air at any pressure or discharge rate. Essentially, this feature gives a resultant pressure on the float which acts in a downward direction and increases in magnitude as the emergent air velocity increases.

Thus, for a similar sized inlet, the Aerokinetic valve has a much higher discharge capacity than other valve designs. This enables in most instances, the use of an air valve one size smaller than was previously possible, for a given discharge rate with a cost effective outcome.

### **OPERATION THE AEROKINETIC PRINCIPLE**



AVK's Large Orifice Series 851 Air Release Valves incorporate the exclusive Glenfield Aerokinetic Principle which prevents premature closure while air is being released from a pipeline.

### The valve only closes when water reaches and lifts the float into contact with the seal.

It cannot be prematurely shut by discharging air or a mixture of air and water spray irrespective of emitting velocity. The valve float and the valve internal body profiles are specially shaped, and the positioning of the float relative to the valve inlet is critical. Thus, when air is discharging the resultant direction of aerodynamic forces is downward on the float which increases as the emergent air velocity increases.







# AVK CONTROL VALVES DIAPHRAGM OPERATED



The safe choice with 10-year warranty AVK diaphragm operated control valves are

designed according to EN 1074-5 and to provide network stability, accurate regulation, easy maintenance and long durability.

AVK control valves are available in DN50-600, with reduced and with full bore. Control valves with reduced bore are appropriate for most applications, as the smaller bore often offers more accurate regulation. Control valves with full bore are recommended, if high Kv values are needed, e.g. in front of hydrants. Water is a scarce resource that we need to protect. We need to secure water for the next generations and a growing population. Control valves can help reduce water losses and contribute to efficient water supply management by maintaining a certain pressure, flow or level, regardless of changes in the supply network.

### High quality WRAS approved materials

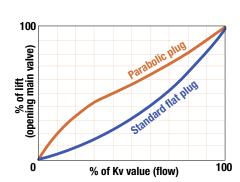
The body and bonnet are made of ductile iron with fusion bonded GSK approved epoxy coating.

The diaphragm is manufactured by AVK GUMMI and made of drinking water approved EPDM rubber with polyamide reinforcement.


All non-coated internals are of stainless steel AISI 316 as standard and all materials are WRAS approved.

#### Design features of the valve

- Large diaphragm design (1) secures fast reaction to changes in pressure. Its asymmetric axial position gives less stress near closed position.
- Lifted seat design (2) prevents damage inside the valve body caused by cavitation.
- Parabolic plug design (3) provides precise regulation and stability at low flow.
   Furthermore, it reduces noise and vibration.
   See below characteristics, illustrating the performance compared to a standard flat plug design.







# PATENTED PILOT SYSTEM WITH UNIQUE FEATURES





Pressure reducing valve

### Modular pilot system

The modular design with interchangeable parts offers great flexibility as the pilot system is easily altered to fit other or multiple applications without replacing the valve. The pilot system consists of three main components:

- The distribution block (1) connects the pilot system to the main valve. As a unique feature, it offers adjustment of regulation speed for full control, easily adjusted using standard tooling, and giving full control e.g. in situations, where water hammer may occur.
- The filter (2) features high capacity and easy maintenance. When using the optional flush valve it also offers easy access to cleaning, while the valve is in operation.
- The hydraulic control block (3) can be set up for different applications. It features easy hand adjustment of the balanced pilot valve which is capable of very precise settings.


#### Pressure sustaining/relief valve

#### Compact design

The external pipework takes up less space and is less vulnerable to damage during installation compared to many other control valves.

It is designed using components with standard threads offering easy sourcing of replacements as well as easy fitting using standard tools. All metal parts are of stainless steel AISI 316 as standard.





# AVK PLUNGER VALVES PRECISE REGULATION

### Plunger valves are often used for flow control and pressure reducing applications.



AVK series 870 is a plunger valve which in some areas is referred to as needle valve in the industry for inline applications of regulation.

Unlike butterfly or gate valves assuming only fully open or shut off functions, plunger valves are designed to regulate and control flow and pressure in water supply systems. The design holds a single-piece body of fusion bonded epoxy coated ductile iron (above DN150) or stainless steel (up to DN150).

All internal components are made in either stainless steel or bronze; materials that guarantee good anticorrosion properties and a long life time.

Available in pressure ratings up to 25 Bar, flanged to suit EN 1092-2 PN10/16/25 and sizes DN80-600, Tested acc. to EN1074-1&5 / EN12266. Designed acc. to EN1074-1&5 / EN1349. Face-to-face acc. to EN558 Table 2 Basic Series 15. The valve is equipped with an ISO actuator flange to which can be fitted an electrical actuator or a gearbox with a handwheel. We offer sizing, engineering and technical expertise from supply of the correct plunger valve to the on-site installation.



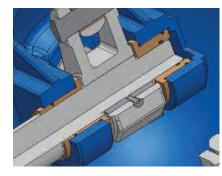


## **DESIGN FEATURES AND BENEFITS**


- One-piece body construction.
- Low operating torque due to pressure equilibrium between internal chamber and piston.
- Angular shaft rotation from fully open to close --- 90degrees.
- Low head loss coefficient in fully open position due to optimized internal body.
- 4 bronze guide rails keep vibration at a minimum and ensure accurate All other shafts and bearings protected against corrosion with 0-ring seals. alignment throughout the full valve stroke.
- Guide rails, downstream retaining ring and upstream cover are all installed with bolts to make for easy dismantling for maintenance.

- DN80-150 have uncoated stainless steel bodies.
- DN200-600 are coated with blue RAL 5017 fusionbonded epoxy in a GSK approved process according to DIN3476.
- "T" shape main seal located in safety flow area ensuring minimal wear and long life time.
- Double O-ring sealed drive shaft.
- All internal parts in stainless steel or bronze.










# AVK EXTENSION SPINDLES IN A USER FRIENDLY DESIGN



Extension spindles are used for easy access to operation of valves installed below ground. AVK extension spindles are produced on fully automated state-of-the-art production equipment to ensure a uniform quality.

Our extension spindles are made of corrosion resistant materials and random samples are torque tested with up to 450 Nm to ensure long service life.

The inner tube is press fit to the top spanner and the bottom adaptor to safeguard the galvanization of the tube. The bottom cover protects the valve spindle from impurities and enables it to rotate freely.

The patented "Safe Click" provides a secure and fast three-step mounting process on service connection valves











### Fixed length design features easy shortening

Fixed length extension spindles are used when the distance between the valve and the ground surface is known so that adjustment of the length after installation is required to a limited extent or not at all.

The patented AVK design facilitates fast and easy shortening of the extension spindle. The complete adjustment of the length can be done merely by use of a hacksaw. The extension spindles are available with a pipe cover of 800-1000-1500-2000-3000 mm.

### Telescopic design facilitates on-site adjustments

Telescopic extension spindles are used when the distance between the valve and the ground surface is unknown and when an adjustment of the extension spindle is required after installation.

The top adaptor is designed with a defrosting hole and with ears that can be fixed into AVK surface boxes and support tiles. A lock spring prevents the telescopic part from collapsing during installation, as it creates friction inside the inner tube. The blue center sleeve protects against penetration of impurities between the two outer PE pipes.





The top spanner and the inner tube are press fit on telescopic extension spindles.

# AVK SURFACE BOXES A FULL RANGE



AVK offers a very comprehensive range of surface boxes in various designs and material combinations.

### Cast iron surface boxes

The ductile iron surface boxes are available in a floating design and a fixed/floating reversible design. The reversible surface box allows for deflection and internal fixation of telescopic extension spindles from both ends.

The fixed surface boxes of grey cast iron are height adjustable using ductile iron distance rings of a height of 10-50 mm.

### Floating surface boxes with great flexibility

The internal fixation of telescopic extension spindles enables height adjustment after installation. The deflection ability secures optimal fit on sloped surfaces.

The large chamber provides easy access for mounting and demounting of the extension spindle, and the closed design protects the extension spindle against impurities.

- Square or round surface plate
- Body of polyamide PA-6 or ductile iron
- Surface plate and lid of ductile iron with black epoxy or blue epoxy coating.



### Synthetic surface boxes

Synthetic surface boxes are lightweight, ensuring safe and easy handling in compliance with Health and Safety Regulations.

They are maintenance and corrosion free giving easy access throughout the year with no need to clean or grease the seat to protect against corrosion or frost.

Furthermore, they are silent in traffic zones as the synthetic material absorbs noises, and they are 100% recyclable and heat resistant to max. 250°C.

### **Designed for tough conditions**

The housing is made of PA+ (polyamide with additives) making the surface box suitable for heavy duty application areas in all seasons and conditions.

The material has high impact resistance at low temperatures and is sufficiently heat resistant for safe installation in tarmac roads. The ribs in the housing ensure optimal fixation in the road foundation.

### Height adjustable surface boxes

AVK offers a wide range of DIN DVGW approved height adjustable surface boxes specifically designed for tarmac installation. They enable easy and precise installation thanks to flexible positioning of the top part.



Height adjustable surface boxes prevent costly correction after installation and save time and money when roads are renovated.

The variants with reinforced rim offer increased support of the top part making them even more robust and suitable for heavy duty areas.


### Fixed height surface boxes

Our Classic fixed height surface boxes are DIN DVGW approved and designed to withstand heavy traffic loads. Therefore, they are often used in medium and heavy duty areas. Our Futura range is a lightweight and price competitive version and is often used in light to medium duty areas.

#### Support tiles and top frames

Support tiles significantly increase the support required by surface boxes in weak soils. They also prevent telescopic extension spindles from being pushed back.

Top frames protect surface boxes in green zones and improve the visibility of the surface box. With a top frame, grass will not overgrow the surface box and combined with a support tile, easy access to valves installed below is guaranteed.



### **Recognisable synthetic lids**

Lids made of synthetic material are corrosion free, unattractive to thieves, more aesthetic and lightweight, and in compliance with Health and Safety Regulations.

To prevent the lid from being lifted by the suction of a passing vehicle, the reduced weight is compensated for with a locking clip around the bolt. Furthermore, AVK offers a solution that makes the surface box easily detectable by means of a ferromagnetic detector.



# AVK COUPLINGS AND FLANGE ADAPTORS UNIVERSAL OR DEDICATED



### Three $\ensuremath{\mathsf{Supa}}\xspace\ensuremath{\mathbb{R}}$ ranges

- AVK offers three great ranges:
- Supa® universal and non-tensile
- Supa Plus<sup>™</sup> dedicated and tensile for PE/PVC
- Supa Maxi<sup>™</sup> universal and tensile

### Supa® - universal

- ±4° angular deflection
- Drinking water approved EPDM gasket with moulded ribs absorbs minor imperfections in the pipe
- Straight couplings, step couplings and flange adaptors in DN40-400

AVK offers a wide range of universal and dedicated couplings, flange adaptors and end caps designed for easy installation.

#### Supa Plus<sup>™</sup> - tensile for PE/PVC

- ±3.5° angular deflection
- Combined gasket of drinking water approved EPDM rubber with tensile grip segments
- The compression type gasket makes it easy to insert the pipe, even in large dimensions
- Straight couplings, flange adaptors, end caps and gate valves in DN40-300

#### For both types:

- External bolt design prevents corrosion between sleeve and bolts
- Anti-friction coated bolts and nuts



Supa Maxi<sup>™</sup> before tightening



Supa Maxi<sup>™</sup> after tightening

### Supa Maxi<sup>™</sup> - universal and tensile

Supa Maxi<sup>™</sup> is a complete range of large tolerance universal tensile couplings and adaptors according to EN 14525. The range comprises straight couplings and flange adaptors in DN50-600, end caps in DN50-400, step and transition couplings in DN50-300, and gate valves in DN80-300.

Supa Maxi<sup>™</sup> sets a new standard with its unique features:

- Fully universal and tensile on all pipe materials
- Patented SupaGrip<sup>™</sup> sealing support system with flexible bracket
- PN16 in all dimensions (WP -0,9 to 16 bar)
- ±4° (8°) angular deflection on each side
- Permanent protection caps protect during handling and installation
- No re-tightening of bolts
- Lifting eye on DN100-600
- Fusion bonded epoxy coating in compliance with DIN 3476 part 1 and EN 14901, GSK approved
- Gasket of EPDM approved for drinking water
- Temperature range -20°C to +70°C

## SUPA MAXI<sup>TM</sup> TENSILE UNIVERSAL COUPLINGS



Supa Maxi<sup>™</sup> comprises a complete range of large tolerance universal and tensile straight couplings, step couplings, flange adaptors, end caps and transition couplings according to EN 14525 for water, wastewater and gas applications. Furthermore, a range of gate valves for water and wastewater applications.

### Supa Maxi<sup>™</sup> sets a new standard with its unique features:

- Fully universal and tensile on all pipe materials.
- Patented SupaGrip<sup>™</sup> sealing support system with flexible bracket.
- PN16 in all dimensions for water (WP -0,9 to 16 bar), PN10 for gas
- $\pm 4^{\circ}$  (8° in total) angular deflection on each side, even at minimum pipe size.
- Permanent protection caps protect during handling and installation.
- Bolts are tightened on the bolt head from the sleeve side.
- No re-tightening of bolts needed.
- Lifting eye on sizes with a weight exceeding 10 kilos (DN100-600).
- Fusion bonded epoxy coating in compliance with DIN 3476 part 1 and EN 14901, GSK approved.
- Gasket of EPDM rubber approved for drinking water/NBR approved for gas.
- Temperature range -20°C to +70°C.
- The gate valve provides extra safety when repairing old pipes. With a built-in gate valve it is easy to shut-off the water in case of further repair or replacement of the pipeline at a later stage.





Straight coupling







End cap



Flange adaptor

Step coupling

Ig

Transition coupling

# SUPA PLUS<sup>TM</sup> TENSILE COUPLINGS DEDICATED FOR PE AND UPVC PIPES



AVK Supa Plus<sup>™</sup> is a range of high quality tensile gate valves, couplings, flange adaptors and end caps in DN40-300 dedicated for PE and uPVC pipes. The Supa Plus<sup>™</sup> range is a strong supplement to AVK's renowned Supa® and Supa Maxi<sup>™</sup> range and is suitable for water and wastewater applications.

Supa Plus<sup>™</sup> couplings offer a great flexibility and are very easy to mount due to the combined compression gasket which enables a large angular deflection and makes it easy to insert the pipes.

- The combined gasket of drinking water approved EPDM rubber with tensile grip segments of RG5 bronze enables ±3.5°angular deflection on each side (total 7°).
- The design with external bolts prevents corrosion between sleeve and bolts.
- The M16 bolts of stainless steel A2 and the nuts of acid-resistant stainless steel A4 are anti-friction coated to offer easy tightening and to prevent galling.

- The compression type gasket makes it easy to insert the pipe, even in large dimensions.
- Sleeve and bracket of ductile iron with epoxy coating in compliance with DIN 3476 part 1, EN 14901, and AVK guidelines.
- The couplings are delivered with tape securing the bolts during transport and handling. A mounting instruction is printed on the tape.



Gate valve



Straight coupling





Flange adaptor

End cap

# **SUPA® UNIVERSAL** NON-TENSILE COUPLINGS



The AVK Supa® universal straight couplings, step couplings and flange adaptors are suitable for uPVC, cast iron, ductile iron, steel and AC pipes. The couplings range from DN40 to 400 and are suitable for water and wastewater applications.

With its wide tolerance span and  $\pm 4^{\circ}$  angular deflection on each side the AVK Supa® range is a very flexible coupling system used for the assembly of pipes of almost any kind of pipe material and for repair of old piping systems.

- $\pm 4^{\circ}$  angular deflection on each side (total  $8^{\circ}$ ).
- Drinking water approved EPDM gasket with moulded ribs absorbs minor imperfections in the pipe.
- The design with loose bolts prevents corrosion between sleeve and bolts.
- The bolts and the nuts are anti-friction coated to offer easy tightening and to prevent galling.
- Ductile iron with epoxy coating in compliance with DIN 3476 part 1, EN 14901, and AVK guidelines.











Step coupling



Flange adaptor

# FABRICATED NON-TENSILE DEDICATED COUPLINGS AND FLANGE ADAPTORS



AVK's range of fabricated fittings comprises non-tensile straight couplings, step couplings and flange adaptors in DN80-2000. The range is suitable for ductile and grey cast iron, steel, uPVC and GRP pipes for water applications up to 25 bar.

AVK Malaysia fabricated couplings and adaptors are designed to facilitate the joining of pipe of matching or differing outside diameter (OD) or for fitting flanged equipment into pipeline systems.

The AVK Malaysia fabricated fittings range is highly versatile where any pipe OD or flange variant can be accommodated within the range.

Fabricated fittings are available in mild steel with bitumen coating or fusion bonded epoxy coating in DN80-1600, and up to DN2000 with cold epoxy coating. Flange adaptors can absorb up to 5mm expansion, which allows for movement on bridge crossings, in chambers and pump stations. It also offers up to 3° of angular deflection, to allow for the connection of missaligned pipe to flange equipment and movement / settlement in service.

Couplings can absorb up to 10mm expansion and contraction, which allows for movement on bridgecrossings, in chambers and pump stations. Often eliminates the need for special expansion joints and can offer up to 6° of angular deflection; to allow for the connection of misaligned pipes, take upground settlement at structures, lay pipes to large radius bends, etc.







Step coupling



Flange adaptor



## DISMANTLING JOINTS UNIVERSAL FOR ALL PIPE MATERIALS



AVK fabricated dismantling joints provide easy installation and disassembly of flanged pipework and equipment and compensate for axial displacement of the pipe during installation and dismantling. The range is available in DN80-2000 in PN10/16 and up to DN1200 in PN25.


The fabricated dismantling joint compensates for axial displacement of the pipe during installation and dismantling, as the telescopic action between the inner and outer flange body allows for longitudinal adjustment.

AVK Malaysia dismantling joints are available in mild steel with fusion bonded epoxy coating in DN80-1600, and up to DN2000 with cold epoxy coating.

Additionally, variants in mild steel are available in two designs; with a minimized number of tierods for a cost-effective installation/ dismantling, and a design similar to the ductile iron variant. The axial adjustment offers a high level of flexibility in the installation and removal of flanged equipment for either maintenance or replacement.



Design with minimised number of tie-rods Steel





# AVK FABRICATED CLAMPS OUICK PIPE REPAIR SOLUTION

AVK Malaysia offers a wide range of repair clamps and off-take clamps designed for quick pipe repairs and easy installation. The excellent build and rubber quality ensure durable solutions for all sorts of cracks in most common pipe materials.



# **AVK REPAIR CLAMPS SINGLE OR MULTI BAND**

Series 729 repair clamps ensure a cost effective and reliable solution for quick repairs on steel, copper, asbestos cement, cast iron and plastic pipes. A pipe with a hole or a crack will be repaired permanently. The stainless steel repair clamps are passivated in order to ensure an optimum corrosion resistance. The clamps are provided with a waffle structured rubber gasket and blunt ending to create a fully circumferential seal.



### Series 729 repair clamp features:

- Clamp is made out of pre-rolled plate of stainless steel AISI304.
- Design with welded AISI 304 studs and ribs.
- Clamp is completely pickled and passivated after welding.
- Studs are coated with PTFE to prevent cold welding (galling).
- Gasket of EPDM rubber with waffle structure and blunt ending.
- Stainless steel AISI316 is available as an option upon request.



Waffle structured rubber gasket for effective circumferential seal.



Single-band repair clamp FS10

Double-band repair clamp FS20



Triple-band repair clamp FS30

# **AVK OFF-TAKE CLAMPS TAPPED OR FLANGED**

Series 729 tapped off-take clamps are intended to provide a permanent threaded connection into new and existing pipelines and may be used for replacement of existingdamaged tapped connections. Flanged off-take clamps are intended to provide a permanent means of making a flanged connection to a pipeline. Off-take clamps may also be used for under pressure cut-in connections. The clamps are provided with a waffle structured rubber gasket and blunt ending to create a fully circumferential seal.



### Series 729 off-take clamp features:

- Off-takes are available both in BSP threaded tapping (1/2 in to 3 in) or flanged outlet (50 to 300 mm).
- Exclusively used as hot-tapping saddle.
- · Clamp is made out of pre-rolled plate of stainless steel AISI304.
- Design with welded AISI 304 studs and ribs.
- Clamp is completely pickled and passivated after welding.
- Studs are coated with PTFE to prevent cold welding (galling).
- Gasket of EPDM rubber with waffle structure and blunt ending.
- Stainless steel AISI316 is available as an option upon request.



Waffle structured rubber gasket for effective circumferential seal.



Single band tapped offtake clamps FSA10



Double band tapped offtake clamps FSA20



Double band flanged offtake clamps FST20

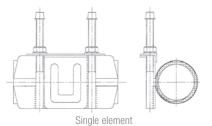
# **COMPLETE IN SERVICE REPAIR BOX**

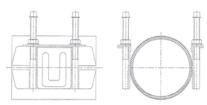
AVK's repair box is an easy, quick and flexible solution for emergency repair of damaged pipes, With the stainless steel repair elements you can create your own repair clamp that can be used for permanent repair of cracks, pinholes or other damages to the pipes. The repair box consist of 6 or 10 stainless steel elements as standard, which can cover a range from diameter 85mm up to diameter 954mm, only by connecting the elements. Available in AISI 304, sealing material can be EPDM or NBR. The elements comes in standard width 300mm.



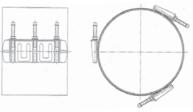


- One repair box with 6 stainless steel AISI304 elements, makes it possible to repair pipes from diameter 86mm up to 732mm.
- Elements are marked with labels from A to F. Use schedule to achieve required range. Elements G to J are optional to increase the repair range up to 954mm.
- Used elements can be re-ordered to complete the repair box for next emergency.
- Made entirely of stainless steel no corrosion.
- Clamp is completely passivated after welding procedure.
- Lightweight easy to handle, no loose parts that can be lost during assembly.
- PTFE coating on threads prevents nuts and bolts from cold welding (galling).
- Spanner plate is completely vulcanized into rubber gasket.
- Studs protected with plastic protection caps.





Two elements combined



Three elements combined



## FLANGED GATE VALVES



21/36 Resilient seat gate valve, Face-to-face dimension BS EN 558 Table 2 Basic Series 3 Ductile iron EPDM rubber, WRAS approved, Fusion bonded epoxy coated

Options: • DN050-400



21/38 Resilient seat gate valve,

Face-to-face dimension BS EN 558 Table 2 Basic Series 3 Ductile iron EPDM rubber, WRAS approved, Fusion bonded epoxy coated

Options: • DN050-400

02/20 Flanged gate valve Face-to-face dimension EN 558 Table 2 Basic Series 3 Ductile iron

Options: • DN50-400

coated

EPDM rubber,

WRAS approved

Fusion bonded epoxy

55/30 Flanged gate valve with bypass Face-to-face dimension EN 558 Table 2 Basic Series 3 Ductile iron EPDM rubber, WRAS approved Fusion bonded epoxy coated GSK approved F16 ISO top gland flange

Options: • DN700-800



21/60 Resilient seat PN25 gate valve to BS standard, Face-to-face dimension EN 558 Table 2 Basic Series 3 Ductile iron EPDM rubber wedge, WRAS approved, Fusion bonded epoxy coated GSK approved

Options: • DN050-400

### 37/50

Metal seat gate valve Face-to-face dimension EN 558 Table 2 Basic Series 3 Ductile iron EPDM rubber, WRAS, approved Blue epoxy RAL 5017 250 microns

Options: • DN50-300

#### 55/67

Flanged gate valve with bypass Face-to-face dimension EN 558 Table 2 Basic Series 3 Ductile iron EPDM rubber, WRAS approved Fusion bonded epoxy coated GSK approved F16 ISO top gland flange

Options: • DN900-1000



21/46 Flanged gate valve with riing stem, Face-to-face EN 558 Table 2 Basic Series 3 Ductile iron

Options: • DN50-400

EPDM rubber,

WRAS approved,

AVK standard coating





55/66 Flanged gate valve with bypass Face-to-face dimension EN 558 Table 2 Basic Series 3 Ductile iron EPDM rubber, WRAS approved Fusion bonded epoxy coated GSK approved F16 ISO top gland flange

Options: • DN450-600



54/3334 Metal seat gate valves with bypass Face-to-face dimension EN 558 Table 2 Basic Series 3 Ductile iron Epoxy coated to WRAS

F16 ISO top gland flange

Options: • DN350-1800





### DOUBLE ECCENTRIC AND CENTRIC BUTTERFLY VALVES



#### 756/218

Options:

• DN150-600

Double ecentric butterfly valve to EN 593, integral seat. Steel seal retainer ring, IP67 gearbox w. handwheel Face-to-face dimension EN 558 Table 2 Basic Series 13 Ductile iron EPDM rubber, WRAS approved Fusion bonded epoxy coated



#### 756/218

Double ecentric butterfly valve to EN 593, integral seat. Steel seal retainer ring, IP67 gearbox w. handwheel Face-to-face dimension EN 558 Table 2 Basic Series 13 Ductile iron EPDM rubber, WRAS approved Fusion bonded epoxy coated

Options: • DN700-2200

### 76/70

Concentric butterfly valve with loose liner Face-to-face dimension EN 558 Table 2 Basic Series 20 Ductile iron EPDM rubber, Blue epoxy coated

Options: • DN350-400

### 76/74

Centric butterfly valve with loose liner Face-to-face dimension EN 558 Table 2 Basic Series 13 Ductile iron EPDM rubber wedge, WRAS approved Blue epoxy coated

Options: • DN50-300

Series 75/41

Butterfly valve Centric with fixed liner Full lug type PN10/16 Ductile iron EPDM rubber, WRAS approved Blue epoxy coated

Options: • various actuators • DN50-1200



#### 756/218

Double ecentric butterfly valve to EN 593, stainless steel seat, stainless steel seal retainer ring, IP67 gearbox w. handwheel Face-to-face dimension EN 558 Table 2 Basic Series 13 Ductile iron EPDM rubber, NF approved Fusion bonded epoxy coated

Options: • DN150-1200

#### 76/71

Concentric butterfly valve with loose liner Face-to-face dimension EN 558 Table 2 Basic Series 20 Ductile iron EPDM rubber, WRAS approved Blue epoxy coated

Options: • DN50-300

### Series 75

Butterfly valve Centric with fixed liner Double flange type (long/short) PN10/16 Ductile iron EPDM rubber, WRAS approved Blue epoxy coated

Options:

- various actuators
- DN50-2000

### Series 820/20

Butterfly valve Centric with loose liner U-section type PN10/16 Ductile iron EPDM rubber, WRAS approved, Blue epoxy coated

Options:

- DN150-1600
- various actuators



76/70 Concentric butterfly valve with loose liner Face-to-face dimension EN 558 Table 2 Basic Series 20 Ductile iron EPDM rubber, Blue epoxy coated

Options: • DN50-300



#### 76/71 Concentric butterfly valve with loose liner Face-to-face dimension EN 558 Table 2 Basic Series 20 Ductile iron EPDM rubber wedge,

Options: • DN350-400

WRAS approved

Blue epoxy coated



Series 75/31 Butterfly valve Centric with fixed liner Semi-lug type PN10/16 Ductile iron EPDM rubber, WRAS approved Blue epoxy coated

Options: • various actuators

• DN50-200





## **AIR VALVES AND CHECK VALVES**



851/41 Air Venting Valve Abs float Ductile iron EPDM rubber, WRAS approved Blue epoxy coated

Options: • DN25



851/41 Air Relief Valve Abs float Ductile iron EPDM rubber. WRAS approved Blue epoxy coated

Options: • DN50-200



851/42 Air Venting Valve Stainless steel 316 float Ductile iron EPDM rubber, WRAS approved Blue epoxy coated

Swing check valve lever

and weight kit Face-to-face

EN 558 Table 2

Basic series 10

Blue epoxy coated

Ductile iron EPDM rubber wedge, WRAS approved

Options: • DN50-300

Options: • DN25

41/22



851/42 Air Relief Valve Stainless steel 316 float Ductile iron EPDM rubber, WRAS approved Blue epoxy coated

Options: • DN50-200



851/45 Air Relief Valve Stainless steel float & guide Ductile iron EPDM rubber, WRAS approved Blue epoxy coated

Options: • DN50-200



41/36 Metal seated swing check valve with lever and weight Face-to-face dimension EN 558 Table 2 Basic Series 48 Ductile iron EPDM rubber Fusion bonded epoxy coated 3476-1 and EN 14901

Options: • DN350-600



874/00 Tilting disc resilient seat check valve with lever and weight Face-to-face dimension EN 558 Series 14 Ductile iron EPDM rubber EN1074-3

Options: • DN150-1600



641/21 Multi door recoil check valve with bypass Electrostatically applied epoxy coating

• DN600-1600



903/20 Flanged silent check valve Face-to-face MSS SP-125 Short globe Ductile iron Blue epoxy coated

Options: • DN65-400



### Ductile iron EPDM rubber, WRAS approved

Options:

875/00 Multi door recoil check valve with bypass Ductile iron EPDM rubber, WRAS approved Electrostatically applied epoxy coating

Options: • DN600-1600

# **CONTROL VALVES AND PLUNGER VALVES**



Series 859 Control valve Pressure reducing Full bore / Reduced bore PN10/PN16 Ductile iron/AISI 304

Sizes: • DN50-600



Series 859 Control valve Pressure sustaining Full bore / Reduced bore PN10/PN16 Ductile iron/AISI 304

Sizes: • DN50-600



Series 859 Control valve Constant flow Full Bore & Reduced Bore PN10/16 Ductile Iron / AISI 304 Blue epoxy coated

Options: • DN50-600



Series 859 Control valve Altitude valve Full bore / Reduced bore PN10/PN16 Ductile iron/AISI 304

Sizes: • DN50-600



Series 859 Control valve Surge anticipation Full bore / Reduced bore PN10/PN16 Ductile iron/AISI 304

Sizes: • DN50-600



Series 859 Control valve Float control modulating Full Bore & Reduced Bore PN10/16 Ductile Iron / AISI 304 Blue epoxy coated

Options: • DN50-600



Series 859 Control valve Float control nonmodulating Full bore / Reduced bore PN10/PN16 Ductile iron/AISI 304

Sizes: • DN50-600



Hydroflux Control valve All variants Full bore / Reduced bore PN10/PN16 Ductile iron/AISI 304

Sizes: • DN50-1000



Series 870 Plunger valve Flow rate control PN16/PN25 Stainless steel

Sizes: • DN80-150



Series 870 Plunger valve Flow rate control PN16/PN25 Stainless steel

Sizes: • DN200-600



Regflux Needle valve Flow rate control PN16/PN25 Ductile iron/AISI 304

Sizes: • DN80-2000

## **REPAIR CLAMPS AND TAPPING SADDLES**



729/A1 (FS 10) Single band repair clamp, EPDM,ribs, stainless steel 304/316 10/16 bars

Options: • Pipe OD: 48-370mm



729/A2 (FS 20) Double band repair clamp, EPDM,ribs, stainless steel 304/316 10/16 bars

Options: • Pipe OD: 88-650mm



729/A3 (FS 30) Triple band repair clamp, EPDM,ribs, stainless steel 304/316 PN10/16

Options: • Pipe OD: 270-880mm



729/D2 (FST 20) Double band repair clamp, EPDM,ribs, stainless steel 304/316 with flanged outlet 10/16 bars

Options: • Pipe OD: 48-370mm



**729/E1** Stainless steel Repair elements EPDM 6/10/16 bars

Options: • Pipe OD: 85-954mm



Series 10/00 Tapping saddle for PVC and PE pipes Ductile iron Lower part in stainless steel from DN250

Options: • DN50-300



Series 730/2 Universal tapping saddle for ductile iron, steel and other metal pipes Ductile iron/steel

Options: • DN50-300



Series 10/12 Tapping saddle PN16 Ductile iron For MS pipes

Options: • DN80-200



Series 10/32 Tapping saddle PN16 Ductile iron For DI pipes

Options: • DN80-200



Series 10/52 Tapping saddle PN16 Ductile iron For MS,AC & DI pipes

Options: • DN80-200



Series 10/42 Tapping saddle PN16 Ductile iron For HDPE pipes

Options: • DN80-200



Series 10/22 Universal tapping saddle PN16 Ductile iron For DUCTILE, STEEL & AC pipes

Options: • DN50-300

# PENSTOCKS AND KNIFE GATE VALVE



**772/61** AVK wall penstock with non-rising stem for water and waste treatment

Options: • Up to 4000x4000mm



**772/64** AVK wall penstock with non-rising stem for water and waste treatment

Options: • Up to 4000x4000mm



772/71 AVK channel penstock with non-rising stem

Options: • Up to 4500x4500mm



772/73 AVK channel penstock with rising stem

Options: • DN200-1200



702/20-103 Knife gate valve with rising stem and handwheel Face-to-face DIN/EN 558-1, series 20 (K1), up to and incl. Ductile iron NBR rubber Fusion bonded epoxy coating

Options: • DN50-1000



702/30-103 Knife gate valve with quick operation lever and replaceable top packing gland Face-to-face DIN/EN 558-1, series 20

NBR rubber Fusion bonded epoxy coated Options:

• DN50-150



### 702/40-103

Knife gate valve with doube acting pneumatic activator, replaceable top gland packing Face-to-face DIN/EN 558-1, series 20 Ductile iron NBR rubber Fusion bonded epoxy coated

Options: • DN50-1000



**702/50-103** Knife gate valve with ISO top flange for mounting at electric activator, replaceable top packing gland Face-to-face DIN/EN 558-1, series 20 Ductile iron NBR rubber Fusion bonded epoxy coated

Options: • DN50-1000



**702/70-103** Knife gate valve with rising stem, replaceable top packing gland, AUMA activator IP68 Face-to-face DIN/EN 558-1, series 20 Ductile iron NBR rubber Fusion bonded epoxy coated

Options: • DN50-1000

# **GATE VALVES WITH PE ENDS**



• DN65-630



Gate valve with PE ends and postindicator plates

538/80 Gate valve with Flanged / PE ends Ductile iron PE100/SDR11

Options: • DN50-200

### SUPA MAXITM, SUPA PLUSTM AND SUPA® **COUPLINGS AND ADAPTORS**



Series 601 Supa® straight coupling universal for uPVC, AC, steel, cast iron and ductile iron pipes Ductile iron PN16

 Step coupling • DN40-400



Options:

Series 623/10

Supa Plus™ flange adaptor Tensile for PE and uPVC pipes Universal drilling Ductile iron PN10/16

Options: • DN40-300





Series 603 Supa® flange adaptor universal for uPVC, AC, steel, cast iron and ductile iron pipes Universal drilling Ductile iron PN10/16

Options: • DN40-400

Series 631/100 Supa Maxi™ straight coupling Universal and Tensile Ductile iron PN16

Options: • DN50-600





### Series 621/61

Supa Plus<sup>™</sup> coupling Tensile for PE and PVC pipes Ductile iron **PN16** 

Options: • DN32-300

### Series 632/100

Supa Maxi<sup>™</sup> step coupling Universal and Tensile Ductile iron PN16

Options: • DN50-300

### SUPPORT BUSH, FABRICATED COUPLINGS & ADAPTORS AND DISMANTLING JOINTS



Series 258 Fabricated straight coupling for AC, steel, cast iron or ductile iron pipes Steel DN350-2000 PN8 to 25

Options: • step coupling



Series 260 Fabricated flange adaptor for AC, steel, cast iron

and ductile iron pipes Steel DN350-2000 PN10/16/25



Series 265/50

Fabricated dismantling joint for all pipe materials With centre flange Steel DN50-2200 PN10/16/25



Series 05 Support bush for PE pipes Suitable for Supa Maxi<sup>™</sup>, Supa Plus<sup>™</sup> and combiflanges Stainless steel DN50-600 PN6.3/10/16

# **VALVE ACCESSORIES AND Y-STRAINER**



Series 04/04 Extension spindle for gate valves Telescopic DN40-600

Ì

Series 04/F Extension spindle for double eccentric butterfly valves Telescopic DN200-1200 Series 04/15 T-key for gate valves DN40-400



Series 04/08/55 Stem caps for gate valves and service connection valves DN25-600



Series 08/00 Handwheel for gate valves DN50-600 CTC Grey cast iron

Options: • CTO



Series 910 Y-strainer DN50-300 Ductile iron

# **ABOVE-GROUND FIRE HYDRANTS**



#### Series 27/00 Dry barrel fire hydrant Modern style Bury depth 305-2438

Bury depth 305-243 mm 17,2 bar (250 PSI) Ductile iron UL/ULC listed, FM approved

Inlet options: • DN100-150 flanged

DN100-150 PE endmonitor fire hydrant



Series 27 Dry barrel monitor fire hydrant Bury depth 305-2438 mm 17,2 bar (250 PSI) Ductile iron UL/ULC listed, FM approved

Monitor flange options: • DN80-100

### Series 27

Monitor with spray nozzle Flow rate up to 4732 l/min. DN80-100 inlet flange 360° continued horizontal travel -60° to +90° vertical travel FM approved. Other spray nozzles available:



### Series 24/10

Wet barrel fire hydrant 13,7 bar (200 PSI) With DN100 monitor flange 2 x  $2\frac{1}{2}$ " + 1 x  $4^{n}/4\frac{1}{2}$ " outlets Ductile iron UL listed, FM approved

Options: • ANSI class 150 inlet



#### Series 78 Dry barrel fire hydrant 360° orientation 3,7 bar (200 PSI) Symmetric outlet accordi

(200 PSI) Symmetric outlet according to NF S 61-703 Ductile iron NF S 61-213/CN and NF EN 14384 norms

Options: • DN80-100



Series 24/70 Wet barrel fire hydrant 13,7 bar (200 PSI) 2 x 2½" + 1 x 4"/4½" outlets Ductile iron UL listed, FM approved

**120/11** Dry barrel aboveground Breakable with a 90° duck foot band PN16



Series 24/90 Wet barrel fire hydrant 13,7 bar (200 PSI) 2 x 2½" + 1 x 4"/4½" outlets Ductile iron UL listed, FM approved Options:

 DN100 monitor flange and 2 x 2½" + 1 x 4"/4½" outlets

**120/11** Barrel aboveground hydrant according to SYABAS standard PN16

Options: • DN100



### EXPECT US TO TAKE RESPONSIBILITY





### Water is a scarce resource

Access to clean water is often taken for granted, just like the fresh air we breathe. But we are facing an invisible, yet crucial problem of water loss, also referred to as non-revenue water.

Non-revenue water is water that has been produced and cleaned but which is lost somewhere in the water distribution system without being used or paid for, and the levels of non-revenue water range from about 5% to as much as 80% in certain areas.

AVK offers a wide range of reliable and longlasting valves, including control valves, that can help reduce water losses and contribute to efficient water supply management by maintaining a certain pressure, flow or level, regardless of changes in the supply network. Pressure management is considered the single most beneficial and cost-effective leakage management activity, but it is also of considerable importance to use valves of a sufficient quality to ensure tightness many years after the valves have been installed, whenever they have been used frequently or not at all.

### Supporting world-transforming goals

Our solutions contribute to the UN sustainable development goals by ensuring clean water and sanitation, by reducing water waste, electricity consumption and  $CO_2$  emissions, and by turning wastewater into affordable and clean energy.

Our valve design is not only optimised to ensure long durability and 100% tightness, but also offers low operating torque, which allows for the use of cost-efficient electrical actuators. AVK has entered into partnerships with other leading Danish companies with the purpose of sharing knowledge within water technology and offering joint solutions for a more sustainable world.

### Sustainable production

The AVK Group has outlined strict objectives for activities and processes in its manufacturing companies regarding recycling as well as energy and water consumption.

In addition, our suppliers must comply with our ethical standards to be a certified supplier of the AVK Group, since it is vital for AVK to ensure sustainability throughout the supply chain. Therefore, we choose partners who are strongly committed to complying with international legislation in the field of labour.



### **TECHNICAL APPENDIX CORROSION PROTECTION**

First all cast components are blast cleaned according to ISO 12944-4, SA 2½.

The valve and hydrant bodies and bonnets and other components are fusion bonded epoxy coating in compliance with DIN 3476 part 1 and EN 14901 and GSK guidelines. The high quality epoxy coating is GSK approved and applied manually or using a fluidized bed epoxy coating system. After the valve components have been blast cleaned, the clean and preheated components are submerged in epoxy powder. The powder melts when in contact with the preheated components and cures when the components enter the cooling tunnel shortly after the coating process.

### Test procedure

- Coating thickness: The coating layer thickness shall be no less than 250 μ.
- Pore-free coating: The coating must be completely free of penetrating pores to avoid subsequent corrosion of the casting underneath. A 3 kv holiday detector with a brush electrode is used to electrically reveal and locate any pores in the coating.

Impact resistance:
 The impact resistance test is carried out

right after the coating process by means

of a stainless steel cylinder dropped on the coating surface through a one meter long tube corresponding to an impact energy of 5 Nm.

After each impact the component is electrically tested, and no electrical breakthrough shall occur.

### • Cross linkage:

One drop of methyl isobutyl ketone is put on a horizontal epoxy resin coated surface of the test piece at room temperature. After 30 seconds the test area is wiped with a clean white cloth. It is checked that the test surface has not become neither matt nor smeared, and that the cloth remains clean. The test is carried out 24 hours after the coating process.

### • Adhesion:

The adhesion of the powder coating on one of each type of component is tested four times a year per coating plant according to GSK guidelines using the punch separation method according to DIN 24624. The coating thickness over a dispersed area of the test item shall be within the range 250  $\mu$  to 400  $\mu$ .

The test pieces are immersed for seven days in deionised water at 90°C, and then dried in an oven for 3 hours. A conditioning phase of 3 to 5 days in normal atmosphere is then allowed to elapse. No blisters may arise during the period immersed in the water bath.

The surface of the test piece is degreased and then roughened with abrasive paper. The roughened surface is cleaned from dust with oil-free compressed air and recleaned. The adhesion on both the core and the moulding sand sides is tested with a minimum pulling force of >12 N/mm<sup>2</sup>.

### • Cathodic disbonding:

Cathodic disbonding tests are carried out on one of each type of component at least twice a year. No bubbles in the coating may develop during the test for cathodic disbonding. For this test, the coating thickness over a dispersed area of the test item shall be within the range  $250 \mu$  to  $400 \mu$ .

### **Approvals:**

The coating is approved for use in drinking water systems, meeting all specified toxicological conditions, by the following institutes:

- Hygiene Institute, Germany
- Hydrocheck, Belgium
- CARSO L.S.E.H.L., France

### Extra top coating:

All our hydrants and post indicators have an additional layer of UV-resistant polyester coating. The polyester coating will protect the colour of the products from fading, even though the products are installed in places with a strong UV-light exposure.







### TECHNICAL APPENDIX RUBBER TECHNOLOGY

### Ability to regain shape:

The high quality rubber used on the wedge has an excellent compression set also called memory (the ability to recover the original shape after being compressed). Even after many years of service where the wedge rubber has been compressed numerous times, the rubber will regain its original shape and ensure a tight sealing.

Impurities will not affect the rubber surface or the tightness of the valve, as they will be absorbed in the rubber when the valve is in closed position. When the valve is reopened, the impurities will be flushed away, and the rubber will regain its shape.

### EN 681-1:

A common European standard states the minimum requirements for the compression set (permanent deformation). To test the compression set, the rubber is deformed by 25% of its original thickness at a constant temperature for a specific time. The pressure on the rubber is relieved and the layer thickness is measured after half an hour. The smaller the deformation, the better the memory effect.

### Double bonding system:

The wedge core is immersed in two different baths - the first to prepare the ductile iron core and the second to vulcanise the rubber to the core. The rubber is vulcanised to the metal wedge core with a process that fully bonds the two materials. Even if a sharp object penetrates the rubber the bonding is so strong that there is no risk of creeping corrosion underneath the rubber. As a result, we can offer the best rubber adhesion and corrosion protection on the market.

Since no international bonding standard is available, AVK has developed its own harsh test method to ensure that the adhesion also withstands a worst-case scenario. Testing is done both during production and after immersion in 90°C water for 3 weeks. When peeling off rubber from the core, the core must still be covered with rubber.

### Protection against wear:

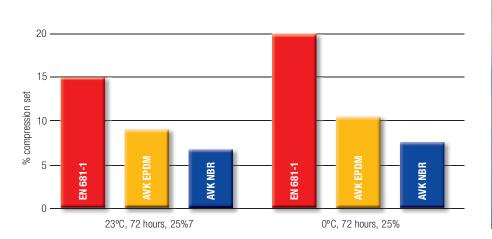
The wedge guide rails and wedge shoes ensure a smooth operation and keep the operating torque to a minimum. The wedge shoes ensure that AVK supersedes the life time requirements stated in EN 1074-2. Even at maximum differential pressures and high flow velocities the friction between the body and wedge is kept to a minimum.

A unique vulcanisation process ensures that the entire wedge core is covered with rubber and that the shoes are attached to the wedge core. This process is one of the secrets keeping the wedge protected from corrosion and thus securing a long service life and smooth operation of the valve.

### High quality rubber compounds:

AVK uses rubber compounds durable enough to resist repeated open/close operations. Furthermore, the friction against the valve body's internal epoxy coating is very low with this rubber quality, whereby very low operating torques and closing torques are achieved.

The ductile iron core is fully vulcanised with rubber both inside and outside. A minimum of 1.5 mm rubber is applied on all pressure bearing surfaces and a minimum of 4 mm on all sealing surfaces regardless of the design.





### AVK Valves Manufacturing Malaysia Sdn. Bhd. (446267-K)

Jalan Sq. Chadong 8, Batu 5 1/2 Mile, Jalan Kapar, A2100 Klang, Selangor B.E., Malaysia,

/2020-03-05 Copyright©AVK MALAYSIA 2020 Tel:: +603 3291 8270 Fax: +603 3291 7067 Email: customer.care@avkvalves.com.my Website: www.avkvalves.com.my

### AVK Valves Sarawak Sdn, Bhd.

Súblot 2, Lot 3671.//Tel.: +082 461 319 Taman STC, Batu 5, Jalan Pensrissen, 93250 Kuching, Sarawak, Malaysia

